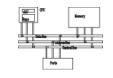
ARM Architecture

Computer Organization and Assembly Languages
Yung-Yu Chuang
2008/11/17

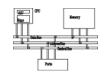
with slides by Peng-Sheng Chen, Ville Pietikainen

ARM history



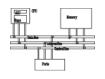
- 1983 developed by Acorn computers
 - To replace 6502 in BBC computers
 - 4-man VLSI design team
 - Its simplicity comes from the inexperience team
 - Match the needs for generalized SoC for reasonable power, performance and die size
 - The first commercial RISC implemenation
- 1990 ARM (Advanced RISC Machine), owned by Acorn, Apple and VLSI

Why ARM?



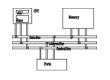
- One of the most licensed and thus widespread processor cores in the world
 - Used in PDA, cell phones, multimedia players, handheld game console, digital TV and cameras
 - ARM7: GBA, iPod
 - ARM9: NDS, PSP, Sony Ericsson, BenQ
 - ARM11: Apple iPhone, Nokia N93, N800
 - 75% of 32-bit embedded processors
- Used especially in portable devices due to its low power consumption and reasonable performance

ARM powered products



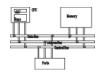


ARM processors



- A simple but powerful design
- A whole family of designs sharing similar design principles and a common instruction set

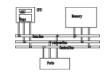
Naming ARM



ARMxyzTDMIEJFS

- x: series
- y: MMU
- z: cache
- T: Thumb
- D: debugger
- M: Multiplier
- I: EmbeddedICE (built-in debugger hardware)
- E: Enhanced instruction
- J: Jazelle (JVM)
- F: Floating-point
- S: Synthesizible version (source code version for EDA tools)

Popular ARM architectures



ARM7TDMI

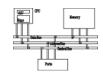
- 3 pipeline stages (fetch/decode/execute)
- High code density/low power consumption
- One of the most used ARM-version (for low-end systems)
- All ARM cores after ARM7TDMI include TDMI even if they do not include TDMI in their labels

ARM9TDMI

- Compatible with ARM7
- 5 stages (fetch/decode/execute/memory/write)
- Separate instruction and data cache

ARM11

ARM family comparison




ARM family attribute comparison.				
year	1995	1997	1999	2003
	ARM7	ARM9	ARM10	ARM11
Pipeline depth	three-stage	five-stage	six-stage	eight-stage
Typical MHz	80	150	260	335
mW/MHz ^a	0.06 mW/MHz	0.19 mW/MHz (+ cache)	0.5 mW/MHz (+ cache)	0.4 mW/MHz (+ cache)
MIPS ^b /MHz	0.97	1.1	1.3	1.2
Architecture	Von Neumann	Harvard	Harvard	Harvard
Multiplier	8×32	8×32	16×32	16×32

 $^{^{\}rm a}$ Watts/MHz on the same 0.13 micron process.


^b MIPS are Dhrystone VAX MIPS.

ARM is a RISC



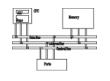
- RISC: simple but powerful instructions that execute within a single cycle at high clock speed.
- Four major design rules:
 - Instructions: reduced set/single cycle/fixed length
 - Pipeline: decode in one stage/no need for microcode
 - Registers: a large set of general-purpose registers
 - Load/store architecture: data processing instructions apply to registers only; load/store to transfer data from memory
- Results in simple design and fast clock rate
- The distinction blurs because CISC implements RISC concepts

ARM design philosophy



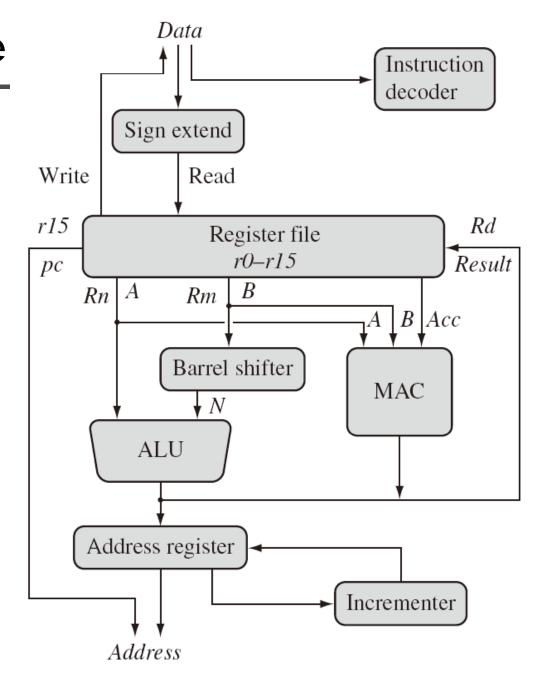
- Small processor for lower power consumption (for embedded system)
- High code density for limited memory and physical size restrictions
- The ability to use slow and low-cost memory
- Reduced die size for reducing manufacture cost and accommodating more peripherals

ARM features



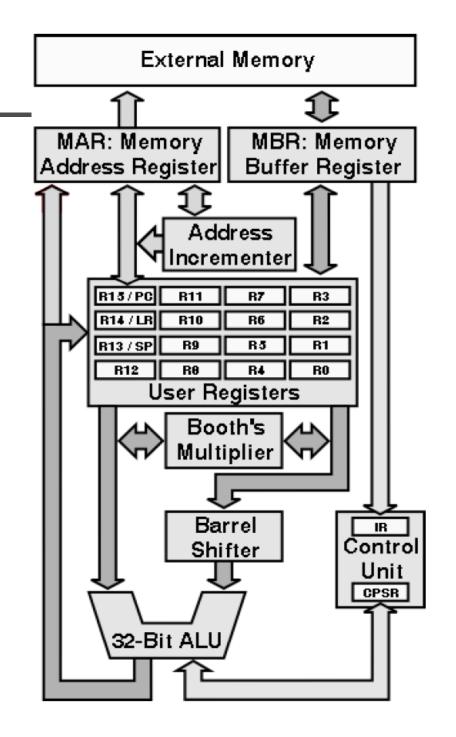
- Different from pure RISC in several ways:
 - Variable cycle execution for certain instructions: multiple-register load/store (faster/higher code density)
 - Inline barrel shifter leading to more complex instructions: improves performance and code density
 - Thumb 16-bit instruction set: 30% code density improvement
 - Conditional execution: improve performance and code density by reducing branch
 - Enhanced instructions: DSP instructions

ARM architecture

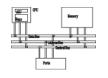


ARM architecture

- Load/store architecture
- A large array of uniform registers
- Fixed-length 32-bit instructions
- 3-address instructions

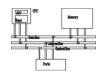


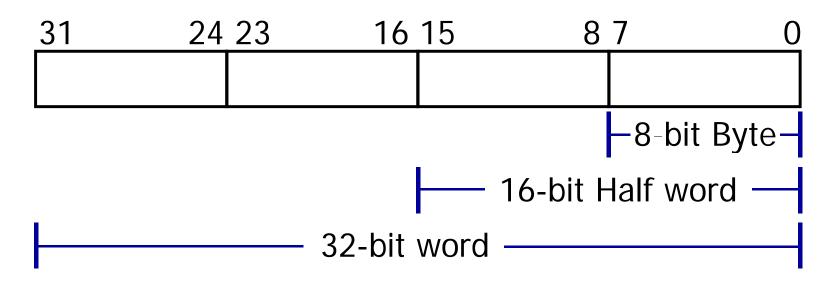
Registers



- Only 16 registers are visible to a specific mode.
 A mode could access
 - A particular set of r0-r12
 - r13 (sp, stack pointer)
 - r14 (Ir, link register)
 - r15 (pc, program counter)
 - Current program status register (cpsr)
 - The uses of r0-r13 are orthogonal


General-purpose registers





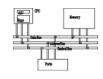
- 6 data types (signed/unsigned)
- All ARM operations are 32-bit. Shorter data types are only supported by data transfer operations.

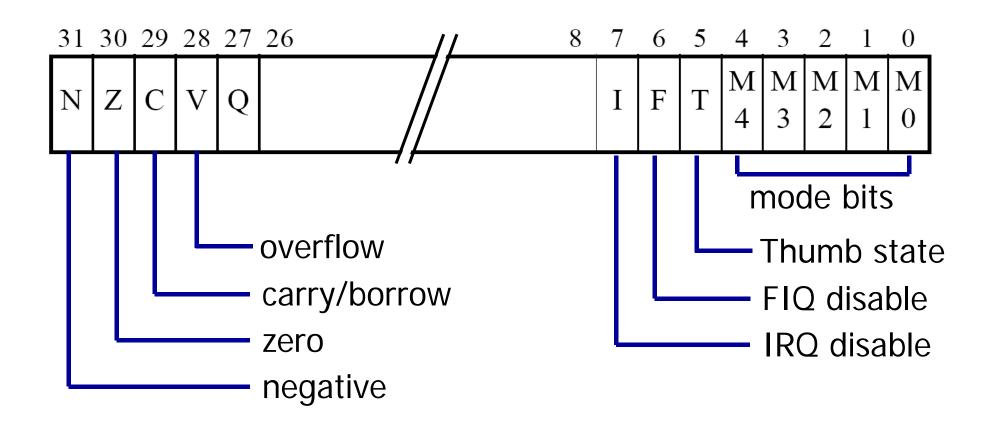
Program counter



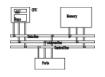
- Store the address of the instruction to be executed
- All instructions are 32-bit wide and wordaligned
- Thus, the last two bits of pc are undefined.

Program status register (CPSR)



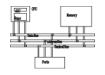


Processor modes




Processor mode		Description	
User	usr	Normal program execution mode	
FIQ	fiq	Supports a high-speed data transfer or channel process	
IRQ	irq	Used for general-purpose interrupt handling	
Supervisor	svc	A protected mode for the operating system	
Abort	abt	Implements virtual memory and/or memory protection	
Undefined	und	Supports software emulation of hardware coprocessors	
System	sys	Runs privileged operating system tasks	

Register organization



User	FIQ	IRQ	svc	Undef	Abort
r0 r1 r2 r3 r4 r5 r6 r7 r8 r9 r10 r11 r12 r13 (sp) r14 (lr) r15 (pc)	User mode r0-r7, r15, and cpsr r8 r9 r10 r11 r12 r13 (sp) r14 (lr)	User mode r0-r12, r15, and cpsr			
cpsr	spsr	spsr	spsr	spsr	spsr

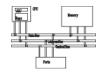
Instruction sets

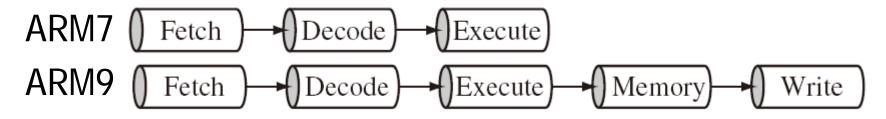


• ARM/Thumb/Jazelle

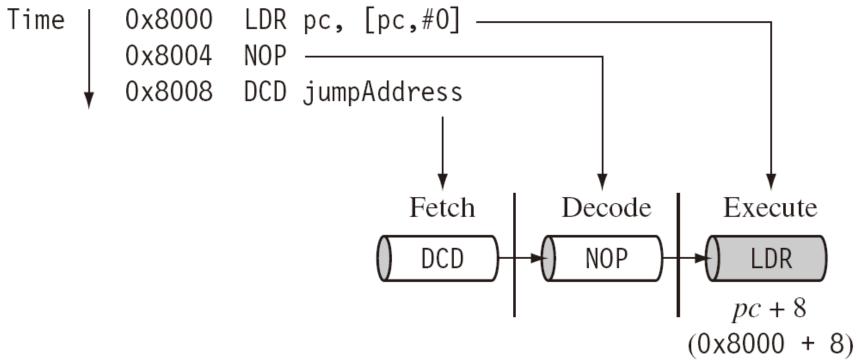
	ARM (cpsr T = 0)	Thumb ($cpsr\ T = 1$)	
Instruction size	32-bit	16-bit	
Core instructions	58	30	
Conditional execution	on ^a most	only branch instructions	
Data processing instructions	access to barrel shifter and ALU	separate barrel shifter and ALU instructions	
Program status regis	ster read-write in privileged mo	de no direct access	
Register usage	15 general-purpose registers +pc	8 general-purpose registers +7 high registers +pc	
	Jazelle ($cpsr\ T = 0, J = 1$)		
Instruction size	8-bit		
Core instructions	ore instructions Over 60% of the Java bytecodes are implemented in hardware; the rest of the codes are implemented in software.		

Pipeline

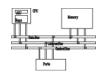




In execution, pc always 8 bytes ahead

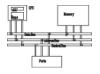


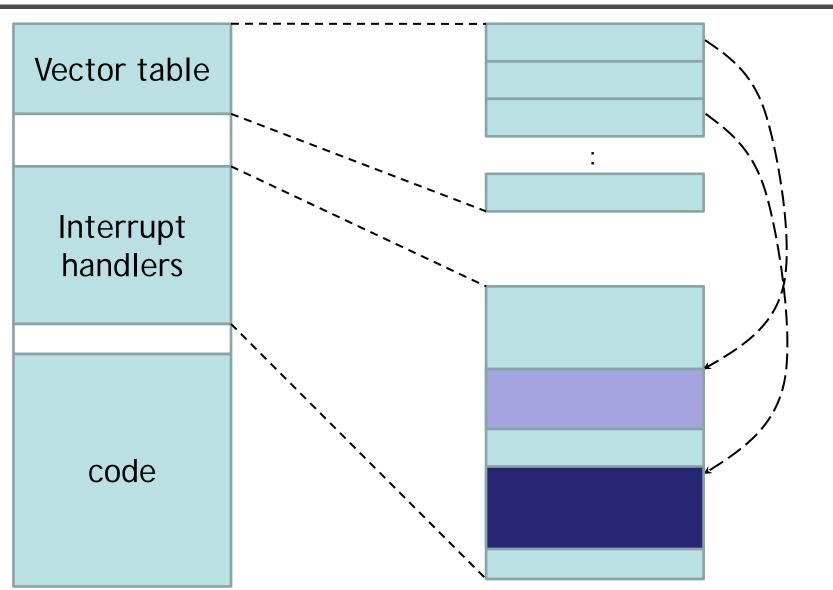
Pipeline



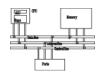
- Execution of a branch or direct modification of pc causes ARM core to flush its pipeline
- ARM10 starts to use branch prediction
- An instruction in the execution stage will complete even though an interrupt has been raised. Other instructions in the pipeline are abondond.

Interrupts





Interrupts



Exception/interrupt	Shorthand	Address
Reset	RESET	0x00000000
Undefined instruction	UNDEF	0x0000004
Software interrupt	SWI	80000000x0
Prefetch abort	PABT	0x000000c
Data abort	DABT	0x0000010
Reserved		0x0000014
Interrupt request	IRQ	0x0000018
Fast interrupt request	FIQ	0x000001c